



H1 2022 RESULTS STRONGER OPERATIONS & PERSPECTIVES WITH THE ACQUISITION OF IXBLUE

19 SEPTEMBER 2022



1.	Activity of the first half: building stronger operations together	\rightarrow 03
2.	H1 2022 results: paving the way for future growth	→ 07
3.	Building stronger perspectives together	→ 12
4.	Outlook	→ 1 7

ACTIVITY OF THE 1ST SEMESTER : BUILDING STRONGER OPERATIONS TOGETHER

......

.......

Remote operation center supervising joint drones missions

H 🕤 🖪

St.

D 27C Backels A 10 @ 4 4 ms

DRONES & SYSTEMS: >€60 M OF NEW ORDERS THIS SEMESTER

Additional orders within existing programs



Additional options for our systems, support services for customers, spare parts, etc

Generating recuring revenues

Exemple: BENL contract now representing ~500 m of revenues in total

New contracts on strategic programs




Using technological bricks from robotics to bring value to other programs

Exemple: Energy propulsion & conversion, piloting systems

Higher volume of aerospace distress beacons

CONTRACTS WELL-ON TRACK & TO BE IMPROVED WITH IXBLUE: BENL PROGRAM

	KEY MILESTONES PASSED IN H1 2022	
Q1 2022	Critical Design Review	
Q1 2022	Successful sea trials of the launch & recovery system LARS	
Q2 2022	Inauguration of the new assembly site in Ostend	
NEXT STEPS		
2022-2023	Continuing prototype & trials phase & start of the production	
2024-2027	Delivery of the 12 complete systems	



BETTER INTEGRATION OF ECA DRONES & IXBLUE PROCUCTS

Deeper collaboration with iXblue teams to strengthen critical points

- Improve sonar performances
- Better communication between drones & ships
- More precise positioning of drones

CONTRACTS WELL-ON TRACK & TO BE IMPROVED WITH IXBLUE: MODERNIZATION OF LATVIAN NAVY



2 H1 2022 RESULTS: GOOD RESULTS PAVING THE WAY FOR THE FUTURE

New assembly site in Ostend dedicated to mine-hunting

田町

DRONES & SYSTEMS: STRONG PROFITABILITY & PAVING THE WAYS FOR FUTURE GROWTH



Ġ

ENGINEERING & PROTECTION SYSTEMS: +6% REVENUES AND SLIGHT DECREASE IN EBITDA



H1 2022 INCOME STATEMENT

(in €million)	H1 2022 €M	H1 2021 €M	CHANGE €M	CHANGE %	
Revenues	96,6	90,4	+6,2	+7% —	Same perimeter between H1 2021 and H1 2022 following restatement of Baumert subsidiary & former Prodways subsidiary in discontinued activities
Current EBITDA ¹	13,9	14,3	-0,3	-2%	 Stable current EBITDA with a slight decrease in margin
Current EBITDA margin (%)	14,4%	15,8%	n.a.	-1,4 pt	
Income from ordinary activities ²	6,2	7,2	-1,0	-14% —	Increase in amortizations following higher capex investments ast year (R&D and Ostende assembly site)
Operating income	4,5	6,7	-2,1	-32% —	 Including non-recurring costs for €1.4 million in H1 2022 linked to the iXblue operation
Financial result	-1,3	-0,6	-0,7	-	
Тах	-6,1	-2,6	-3,5		Significant differed tax impact linked to the future exit of ECA from the fiscal integration group, consequence of the operation with iX
Net income from discontinued activities	-2,8	-3,1	+0,4		 Negative result of Baumert (nucelar doors business)
Net income	-5,6	0,3	-5,9	-	
NET INCOME IN GROUP SHARE	-5,8	0,3	-6,1	-	

G

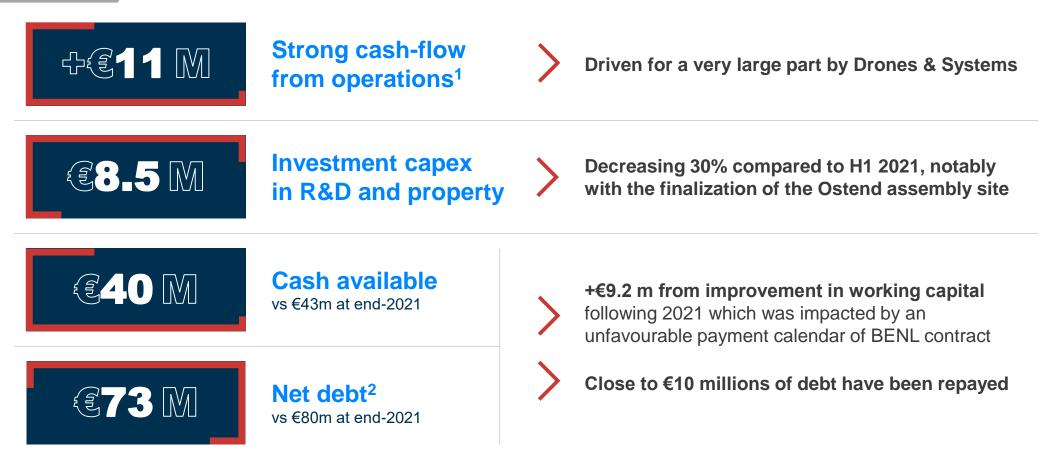
¹ Current EBITDA: Operating income before "depreciation, amortization and provisions", "other items of operating income" and "Group share of the earnings of affiliated companies".

² Income from ordinary activities: Operating income before "other items of operating income" and "Group share of the earnings of affiliated companies".

CASH-FLOW AND BALANCE SHEET

AT END-JUNE 2022

La



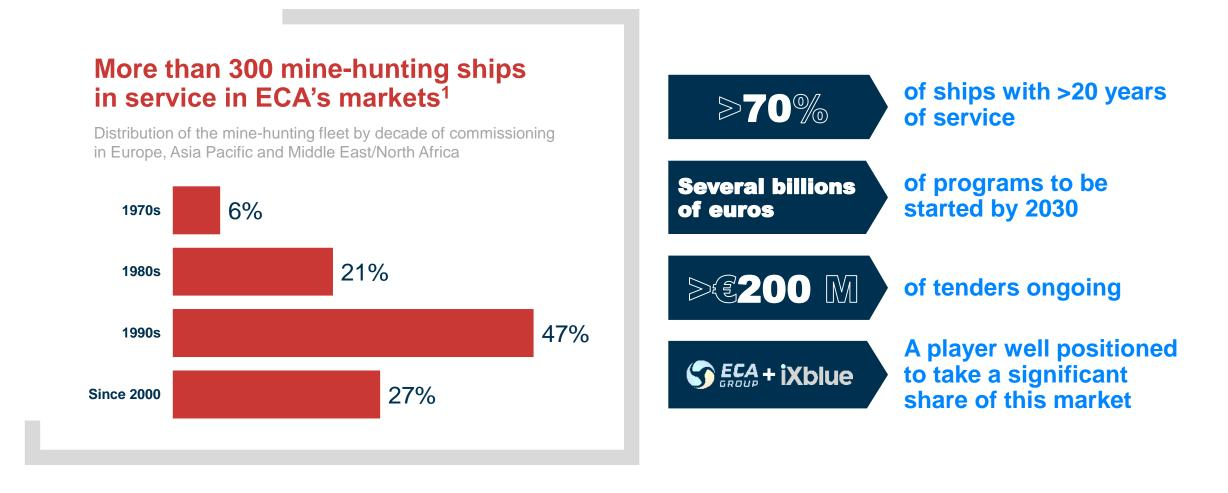
¹ After neutralization of the net borrowing cost and taxes and before change in working capital ¹ Net debt excluding lease liabilities resulting from the application of IFRS 16 and including the value of treasury stock.

BUILDING STRONGER PERSPECTIVES TOGETHER

0

ST CRUP

MINE-HUNTING: OBSOLESCENCE OF EXISTING FLEETS COMING FAST



MARINE RENEWABLE ENERGIES: DEPLOYMENT OF DRONES WILL HELP ENERGY TRANSITION



DriX operation to map the floor in the offshore windfarm of Saint-Nazaire, France (May 2022) Installation of offshore wind farms requires extensive needs of cartography & assistance during maritime operations

> The European union targets **300** GW of installed capacity by 2050...

...implying the mapping of some 50,000 km² of ocean floor...

...and requiring assistance for hundreds of maririme operations Systems of drones will become a natural part of these operations

OCEAN SURVEY & DEEP-SEA EXPLORATION: A STRATEGIC CHALLENGE



SEVERAL PROGRAMS WILL BENEFIT FROM THE DEPLOYMENT OF MULTIPLE DRONES SYSTEMS

SUCH AS:







USA National Strategy for Ocean Mapping, Exploration, and Characterization

French civil & military programs

announced by the president ~€300 m of investments

mapping all the ocean floors

Seabed 2030 aiming at

(only 19% so far)

SYSTEMS OF DRONES BRING CLEAR EFFICIENCY

> Financial Cost & environmental cost of 1 survey ship



Deployment 100 survey drones¹

ECA GROUP & IXBLUE: JOINT OPERATIONS WITH USV & AUV





First sea demonstration of a joint operation with a **DRIX USV & A-18 AUV** in September 2022

Operating & collecting data from the AUV from a remote-control center using DriX as a relay for communication & more precise positioning

. OUTLOOK

CLOSING OF THE ACQUISTION ACCORDING TO CALENDAR



)Guidance 2022

Perspectives given early 2022 reiterated

Drones & Systems: +10% to +20% revenues

Profitability to remain at a good level

Engineering & Protection systems: pursuit of the current trajectory



Calendar of iXblue operation

The last foreign authorization was granted in September

Teams of both companies already started joint demonstration during H1

Implementation of synergies will start immediately after closing

CLOSING EXPECTED AT THE END OF SEPTEMBER



Joint demonstration ECA iXblue for subsea asset tracking for the Polish Naval Academy in July 2022



Contact

Hugo Soussan Chief of staff to the chairman & CEO h.soussan@groupe-gorge.com +33 1 44 77 94 86 / +33 7 55 66 40 54